

Highlights

Universal Design

- Open-architecture design works with laptops, netbooks and tablets with displays up to 15.6". Maximum device size 15.1"W x 11"D x 1.69"H (38,4 x 28 x 4,3 cm)
- Country-specific power strip
 is provided to plug in 20 AC
 adapters. Unique, flexible design
 accommodates a variety of brick and
 plug styles for laptops, netbooks
 and tablets that won't fit in standard
 outlet strips

PowerShuttle® Technology

 Efficiently scans the system and distributes power to optimize total charge time for the laptops and prevent overloading electrical circuits at the same time

Durable, Secure Storage


- Robust key and lock assembly keeps devices secure. Double-hinged, locking steel front doors with recessed handle open 180° to reveal notebook storage shelves
- Rugged steel frame construction, steel front and rear doors, and molded fire-rated ABS exterior withstands heavy use of classroom settings
- For user and equipment safety, the entire cart is tested and certified to UL 60950 and 1667 standards
- Secure back compartment provides IT access to power brick storage and power strips. Clean, neat cable management runs power to units

Easy to Use

- Lightweight, up to 49% smaller than competitive product, this compact cart design makes it easy to safely move from room to room
- Ships fully assembled
- Four 4" (10 cm) medical-grade, dual-wheel locking casters allow easy push/pull mobility

ERGOTRON®

PowerShuttle® (PS) Laptop Management Cart PowerShuttle (PS) Laptop Charging Cart



Charges. Manages. Compact, secure and cost-effective design.

Buying the right laptops is only one piece of the puzzle. Securely storing, deploying and managing those important assets while making it easy for staff is equally important. This cart's universal interface charges and manages software on up to 20 devices (works with laptops, netbooks and tablets). Patented PowerShuttle Load Sensing Technology optimizes total charge time while safely preventing electrical circuit overload by efficiently grouping the number of devices that are charged at one time. Works in any environment, including education, healthcare and enterprise applications.







CERTIFICATION

UL 60950 Safety of Information Technology Equipment, CAN/CSA C22 2 No. 60950

UL 1667 Tall Institutional Carts for use with Audio, Video and Television Type Equipment

ICES-003 Issue 4, Class A

FCC Part 15 Class A

Country-specific certification as required

RoHS and Reach compliant material used

- Maximum device size: 15.1"W x 11.0"D x 1.69"H (38,4 x 28 x 4,3 cm)
- Maximum device weight: ≤ 6.5 lbs (2,9 kg)

PowerShuttle Technology

- Efficient charging system uses Ergotron's innovative patent-pending PowerShuttle Technology to automatically optimize total charge time for up 20 laptops or mobile devices
- Cart is powered using one country-specific power cord (12.5', 3,8 m) plugged into a wall
 outlet. Cord wrap is recessed into side of cart
- Never waste time charging an empty set of slots
- Safely prevents overloading electrical circuits by efficiently grouping the number of devices that are charged at one time
- LED status indicators provide users with zone charging status
- How it works: When the cart is plugged in, the system automatically measures and stores
 the current draw of the external outlet and the power strips inside the cart (5 devices
 per power strip). Max wall current is 12A for 100-120V countries and 8A for 220-240V
 countries. The PowerShuttle subtracts the current for the always-on devices (auxiliary
 outlets) from the max wall current. This leaves the amount of current available for the
 power strips. PowerShuttle then groups the power strips in the minimum number of
 groups for charging without exceeding the max wall current
- LED status indicators provide users with power distribution status
- Power (North America/Japan): 100-120V ~ 50/60Hz, 12A
- Power (UK, Europe, Australia, and China): 220-240V ~ 50/60Hz, 8A

Compact Size

 Lightweight; up to 49% smaller than competitive product, this compact cart design makes it easy to safely move from room to room

Durable, Secure Storage

- Robust two-point key and lock assembly keeps devices secure. Double-hinged, locking steel front doors open 180° to reveal storage shelves
- Rugged steel frame construction, steel front and rear doors, and molded fire-rated ABS exterior withstands heavy use of classroom settings
- · Separate top and back storage compartments provide IT access to power brick storage
- Four 4" (10 cm) locking medical grade, dual wheel casters

Additional Features PS Laptop Cart Only

- Twenty (20) pre-installed CAT 6 RJ4S Ethernet cables enable remote management of laptops for software updates via Wake On LAN (with customer supplied Ethernet switch)
- Mounting brackets and country-specific internal auxiliary outlet for switch and WAP power

Product Name	PS Laptop Management Cart (black)	PS Laptop Charging Cart (black)		
(color) Part number	24-246-085 US/CA/MX 24-247-085 China	24-291-085 US/CA/MX 24-292-085 China		
	24-248-085 Japan	24-293-085 Japan		
	24-249-085 UK/SNG/HK	24-294-085 UK/SNG/HK		
	24-250-085 EU	24-295-085 EU		
	24-251-085 AU/NZ	24-296-085 AU/NZ		
Product Includes	20 device slots, 12.5' (3,8 m) power cable, country-specific power strip, cable management tray, four 4" medical-grade locking casters, integrated handle			
Additional Features	20 CAT 6 Ethernet cables, standard 1U Ethernet switch mounting brackets, auxiliary outlet (external), auxiliary outlet (internal for switch and WAP)			
	Five (5) 12V DC continuous operating fans			
	Built-in temperature sensor			
Product Dimensions	28.0"W x 24.4"D x 40.0"H (71,1 x 62.0 x 101,6 cm)			
Shipping Dimensions	32.7"W x 27.6"D x 46.4"H (83 x 70,2 x 117,9 cm)			
Product Weight	157 lbs (71 kg)	146 lbs (66,2 kg)		
Shipping Weight	t 214 lbs (97,1 kg) 203 lbs (92,1 kg)			
Warranty	Five (5) years; two (2) years for power module; one (1) year for other electrical components			

- Laptop Management Cart includes external auxiliary outlet (2 receptacles for North America/ Japan, 1 for all other countries). Power is continuous to these outlets when in use
- Five (5) 12V DC continuous operating fans are included to keep equipment cool during the management process. Not needed for charge-only
- Built-in temperature sensor protects your equipment by shutting down charging activity if the maximum internal cart temperature is exceeded. Charging activity will resume automatically once temperature returns to safe levels

© 2015 Ergotron, Inc. rev. 01/20/2015/EA Literature made in US Content is subject to change without notification

sales@ergotron.com

Americas Sales and Corporate Headquarters **EMEA Sales APAC Sales** Worldwide OEM Sales St. Paul. MN USA Amersfoort The Netherlands Tokyo Japan www ergotron com (800) 888-8458 +31 33 45 45 600 www.ergotron.com info.oem@ergotron.com +1-651-681-7600 www.ergotron.com apaccustomerservice@ergotron.com www.ergotron.com info.eu@ergotron.com







BOSCH



Bosch Full Console Dishwasher Model# SHE3AR55UC

Feature:

14-Place Settings 4 Wash Cycles 2 Options Sanitize Option Delay Start Standard Racks 50 dBA Stainless Steel


Dimensions

Width: 23 9/16" Depth: 22 9/16" Height: 33 7/8"









Features:

Accu-Chill™ Temperature
Management System
SpillGuard™ Glass Shelves
Adaptive Defrost
LED Interior Lighting
FreshFlow™ Produce Preserver
18.7 Cu Ft Capacity

Dimensions:

Height: 67" Width: 29 3/4" Depth: 33 3/8"

Whirlpool Bottom-Mount Refrigerator Model# WRB119WFBW

Dimensions to be used for preliminary planning only not for construction purposes. Please visit our website for detailed and up to date features and dimensions at www.coastappliances.com





Panasonic

Microwave

NNST681S



Convenient 5 Button Control Panel
1.2 cu ft.
1200 W output power
Sensor reheat
Sensor cook with instant access buttons
(5 categories)
Inverter® Turbo Defrost

Keep Warm Quick Minute Child Safety Lock

Popcorn key

Optional trim kit available Exterior dimensions

Color: Stainless Steel with Black Accents

DIMENSIONS:

310 x 525 x 401 mm / 12.20" x 20.67" x 15.79"

Dimensions to be used for preliminary planning only not for construction purposes. Please visit our website for detailed and up to date features and dimensions at www.coastappliances.com



Large Janitorial/Landscape Equipment

SPS currently uses:

- 1. 2 Hurricane 510 XTT auto scrubbers
- 2. 2 18 gal tilt and pour wet dry vacs
- 3. 2 Integra floor polishers
- 4. Misc. hand tools like mops and buckets.
- 5. 1 28" power brush (require heated storage)
- 6. 1 snow blower 27 inch dual staged (require heated storage)

GSCS currently uses:

- 1. Walk behind floor scrubber Advance Adfinity 20d c/w 2 130 AH batteries, pad holder and on-board charger
- 2. Floor polisher (dual speed) FR20115-2S 0 front runner 2 speed minuteman polisher/scrubber
- 3. Wet dry vacuum C60-18 wet/dry vacuum cleaner
- 4. Upright vacuum Karcher CV 30/1 upright vacuum cleaner
- 5. Snowblower John Deere 1028e snowblower
- 6. Leaf blower STIHL BR600 backpack leaf blower
- 7. Various other items Rubbermaid mop buckets / snow shovels / ice scrapers / etc.

RCS currently uses:

- 1. Walk behind floor scrubber-ISO 20 inch Traction Drive comes with wet batteries, pad holder, and on board charger.
- 2. Floor Polisher (Dual Speed)-FR20115-25 0 Front Runner 2 speed Minuteman Polisher/Scrubber
- 3. Wet Dry Vacuum-VL500-55 Dimensions 24width x 34length x 40 height
- 4. Upright Vacuum-Nilfisk VP300 120v for library and carpets
- 5. Extractor E5 Tennant Model 9004194
- 6. Snowblower-ST30LE Ariens Deluxe 30 inch
- 7. Lawnmower-Lawnboy 20 inch model 10640C
- 8. Lawn Tractor at Gabriel is John Deere 1026R. At all high school the model is John Deere 3520
- 9. Leaf Blower-STIHL BR600 Backpack Leaf Blower Vac
- 10. Various Other Items-Rubbermaid Mop buckets/Snow Shovels/Ice Scrapers/Etc.

PSSD currently uses:

- 1. 16 swivel frame & handle brooms (various sizes)
- 2. 28 dust mops (18", 24", 36" & 48")
- 3. 10 flat looped mops
- 4. 12 Mop sticks (54" & 60")
- 5. 12 medium blue flat mops
- 6. 4 adjustable mop handles
- 7. 1 wood thread broom handle (54")
- 8. 1 deck scrub brush handle
- 9. 1 wood thread broom handle (60")
- 10. 1 floor squeegee (24")
- 11. 2 window squeegees (12" & 18")
- 12. 15 20" burnishing pads
- 13. 15 13" buffer pads
- 14. 2 corn brooms


- 15. 4 warehouse brooms with handles
- 16. 12 sweep-eze brooms with handles
- 17. 6 sweep-eze broom heads only
- 18. 6 mop caddies
- 19. 6 sanitation mops
- 20. 27 boxes of powder free nitrile gloves (various sizes)
- 21. 16 "Wet Floor" signs
- 22. 4 janitor carts with bags
- 23. 6 bucket & wringer combo
- 24. 6 plastic dust pans
- 25. 20 scrub sponges
- 26. 1 20" burnisher
- 27. 1 walk behind auto-scrubber
- 28. 1 ride on auto-scrubber
- 29. 2 vacuums
- 30. 1 Advance Battery auto high speed burnisher
- 31. 1 electric 2000-1500rpm. High speed burnisher
- 32. Ride on snow blower with power brush (&/or mower attachment)

PSSD Supplies:


- 1. 5 boxes Towels & cloths (+/- 15lb per box)
- 2. Scrubbing pads & erasing pads
- 3. 95 jugs of various cleaners, polishers, disinfectants & detergents
- 4. 48 containers to mix/use above items (spray & pour spout type bottles)
- 5. 46 boxes of various size garbage bags & recycling bags
- 6. Various sized batteries, extra batteries & battery chargers for large equipment items
- 7. Holders for burnishing & scrubbing pads
- 8. Dusting supplies

The Cleaning Professional's Scrubber

- Achieve 100% solution recovery even on 180 degree turns – with superior squeegee design
- Quietly clean with a true, OSHArecognized test-standard 67 dBA
- Increase safety with FaST™ foam scrubbing, NFSI-certified to increase floor traction 21%







GENUINE TENNANT PARTS, **SUPPLIES & SERVICE**

Foam-based FaST: the Key to Peak Productivity and Safety

Using an innovative foam-based detergent delivery system, scrubbers with FaST increase productivity, eliminate the need for operators to handle chemicals, and leave just-cleaned floors virtually dry and safe for traffic.

Genuine Tennant Parts Advantage

Operate your machine with confidence by choosing genuine Tennant parts. Only authentic Tennant parts are engineered in conjunction with Tennant equipment. For years of worry-free operation, accept only genuine parts and supplies.

Industry's Only Factory-Direct Service Network Tennant offers the only factory-trained, locally based network of 400+ service techs dedicated to keeping your cleaning program up and running.

Choose Tennant Financial for simple, quick financing with flexible upgrade options, and no long-term obligations.



Certified by the NFSI, FaST increases floor traction up to 21%.

SEEING IS BELIEVING

See for yourself how the T5 scrubber can help you reach a higher standard of cleanliness and safety in your facility. For a demonstration or additional information, call 800.553.8033.

TS Brochure 9/06 ©2006 Tennant and Nobles are registered trademarks of Tennant Company, whose products are sold and serviced through Tennant Sales & Service Company.

T5 WALK-BEHIND FLOOR SCRUBBER

FEATURES	Disk	Cylindrical	
Scrubbing System	and a minimal state of the S. S. So. S. Sent S		
Cleaning path	24 in / 600 mm	26 in / 650 mm	
	28 in / 700 mm	32 in / 800mm	
	32 in / 800 mm		
Solution tank capacity	22.5 gal / 85 L	22.5 gal / 85 L	
Productivity (per hour)	•		
Theoretical max	(24 in) 26,400 ft ² / 2,500 m ²	(26 in) 28,600 ft ² / 2,700 m	
	(28 in) 30,800 ft²/ 2,900 m²	(32 in) 35,200 ft ² / 3,300 m	
	(32 in) 35,200 ft ² / 3,300 m ²		
Estimated actual*	(24 in) 17,875 ft² / 1,660 m²	(26 in) 19,200 ft²/ 1,790 m	
(conventional)	(28 in) 20,800 ft ² / 1,900 m ²	(32 in) 24,000 ft ² /-2,200 m	
	(32 in) 24,000 ft ² / 2,200 m ²		
Estimated actual*	(24 in) 20,075 ft²/ 1,900 m²	(26 in) 21,000 ft ² / 2,000 m ²	
(FaST)	(28 in) 22,750 ft ² / 2,100 m ²	(32 in) 26,250 ft ² / 2,400 m ²	
	(32 in) 26,250 ft ² / 2,400 m ²		
Scrub motors	(2) 0.75 hp / 0.56 kW	(2) 0.63 hp / 0.47 kW	
Scrub motor speed	220 rpm	1500 грт	
	(3 settings) 40, 80 and 120 lb / 18, 36 and 54 kg		

Recovery tank capacity (includes demisting chamber)	27 gal / 102 L
Vacuum motor	0.85 hp / 0.64 kW, 3-stage
Waterlift	62 in / 1,570 mm

Propelling & Power System

Propel speed (variable to)

Transport	2.7 mph / 4.3 km/ł
Scrubbing	2.5 mph / 4.0 km/h

Batteries - 24 V system (4x 6 V batteries), charger included

•	.,	
Standard run time**		6 V, 235 Ah / up to 5.5 hours
Optional gel run time**		6 V, 200 Ah / up to 4.5 hours

Gradeability (ramp climb)

Scrubbing/transporting (full)	3.0° / 5.0°
Trailer ramps (empty)	11°

Dimensions/Weights		
Product length	(24 in) 52.9 in / 1,340 mm	(26 in) 55.4 in / 1,410 mm
	(28 in) 55.7 in / 1,410 mm	(32 in) 55.4 in / 1,410 mm
	(32 in) 58.4 in / 1,480 mm	
Product width (scrub head)	(24 in) 25.4 in / 640 mm	(26 in) 28 in / 710 mm
	(28 in) 29 in / 740 mm	(32 in) 34 in / 860 mm
	(32 in) 33 in / 840 mm	
Squeegee width	(24 in) 35.7 in / 910 mm	(26 in) 41.3 in / 1,050 mm
	(28 in) 41.3 in / 1,050 mm	(32 in) 46.6 in / 1,180 mm
	(32 in) 46.6 in / 1,180 mm	
Product beight	44 in / 1	120 mm

Product height	44 in / 1,120 mn
----------------	------------------

Product weight (with batteries)	(24 in) 580 lb / 263 kg	(26 in) 621 lb / 282 kg
	(28 in) 609 lb / 276 kg	(32 in) 629 lb / 285 kg

(32 in) 621 lb / 282 kg

Sound level*** (operator's ear)	67 dBA	68 dBA

Warranty 10/3/3

3 years / 2,500 hours on parts and labor (excluding batteries). 10 years on rotationallymolded polyethylene tanks.

* Estimated coverage rates use the practical speed and empty/fill time standards from the 2004 ISSA Cleaning Times handbook.

** Run times are based on continuous scrubbing run times.
*** Sound levels per ISO 11201 as recommended by the American Association of Cleaning Equipment manufacturers & OSHA.

Tennant

P.O. Box 1452 Minneapolis, MN 55440-1452 800.553.8033 763.540.1200 In Quebec: 514.335.6061 f: 763.513.2112

www.tennantco.com info@tennantco.com

VSCOUH.

SUGGESTIONS FOR WRITING BID SPECIFICATIONS ON THE ADVANCE VL500™ 55 or 75

GENERAL

Machine shall be the type described as a commercial duty, tank style vacuum for use in both wet and dry applications. The tank capacity shall be 14 gallons (55 L) or 19 gallons (75 L).

MOTOR

The motor shall have a maximum power of 1,100 W and operate at 120 V / 60 Hz. The motor head shall be hinged for easy, no-tools, removal.

MAIN HANDLE AND TROLLEY Shall be a fixed stainless steel push handle or an adjustable, folding, push handle with an integrated hanger for power cable storage. Machine tank and motor shall be easily lifted off the trolley with no tools for simple machine maintenance.

AIRFLOW + VACUUM

Shall be 101 CFM (48 L/sec) and 72 inches of H₂O (18 kPa).

SUCTION POWER

The machine shall have a suction power of 185 W or more at the end of the vacuum tube.

FILTRATION

The filtration system shall include a single filter set used in both wet and dry applications. The filter set shall include a high capacity cartridge filter that is waterproof, washable, and seals the motor head to ensure full motor protection from debris and liquids. The cartridge filter shall have a minimum filtration area of 683 in² (4,410 cm²). The wet filter shall be designed to dissipate foam and have a minimum filtration area of 285 in² (1,840 cm²). The filter system shall be a locking stack system to ensure proper alignment and optimum airflow through the vacuum system.

TANK EMPTY AND CAPACITY The tank and frame shall include a weight distribution mechanism that allows users to easily dump a full tank without user strain. The machine shall include a drain hose and spout for simple tip-and-pour options to empty the tank. The tank capacity shall be 14 gallons (VL500-55) or 19 gallons (VL500-75).

SQUEEGEE

Shall include a break-away squeegee system with a simple foot-pedal engagement mechanism.

BASE

Shall be designed with a wide stance to ensure maneuverability even when the tank is full.

TOOLS/ ACCESSORIES Shall have as standard onboard a hose, extension tube, crevice tool, floor nozzle with rubber strip, brush tool, and an optional squeegee kit. The machine shall have integrated tools storage for ease of use and simplified transportation.

POWER CABLE

Shall be 50 feet (15 m) in length.

WEIGHT

Shall be 52 pounds (23.5 kg) for the VL500-55 and 61 pounds (27.5 kg) for the VL500-75.

DIMENSIONS

Shall not exceed:

 VL500-55
 VL500-75

 Width:
 24 inches (62 cm)
 24 inches (62 cm)


 Length:
 34 inches (84 cm)
 26 inches (66 cm)

 Height:
 40 inches (100 cm)
 41 inches (103 cm)


THE MACHINE SHALL BE AN ADVANCE VL500™ 55 or VL500™ 75.

Advance AquaClean® 16ST/16XP/18FLX

Carpet Extractors



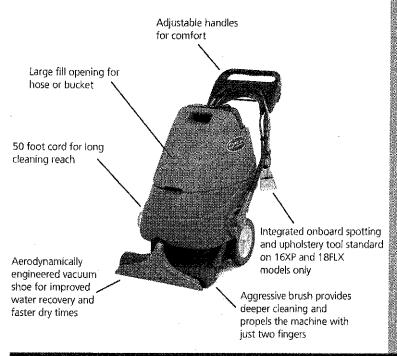
The AquaClean® 18FLX has dual operating modes for traditional pull back or high productivity walk-behind extraction.



16XP and 18FLX have dual moisture modes for low moisture/ high productivity cleaning or deep restorative cleaning.



Carpet extraction and spotting/ upholstery machine in one with integrated hand tool on the 16XP and 18FLX.



Defining Cleaning Innovation...

- Our products are designed using inhovative technology that increases productivity and drives down the cost to clean.
- Your can get expert service and maintenance for your Advance machines from factory-trained personnel around the world. Fast parts delivery, too
- Maintain peak performance with Niffick-Advance Parts

Technical Specifications

Models	1657	16XP	18FLX
Solution Tank	8 gal (30.3 L)	8 gal (30,3 L)	11 gal (41.6 L)
Recovery Tank	6 gai (22.7 L)	6 gal (22.7 L)	9 gal (34.1 L)
Flow Rate DCM Mode	MA	0.33 gpm @ 60 psi	0.33 gpm @ 60 psi
Flow Rate Rest. Mode	0.7 gpm @ 60 psi	0.7 gpm @ 60 ps	0.7 gpm @ 60 psi
Vacuum Motor	1.5 hp, 3 stage	1.5 hp, 3 stage	1.5 hp, 3 stage
Brush Motor	1/3 hp	1/3 hp	173 Hp
Brush Size /Cleaning Path	16 in (40.6 cm)	16 in (40.6 cm)	18 in (45.7 cm)
Vacuum Shoe	18 in (45.7 cm)	18 in (45.7 cm)	20 in (45.7 cm)
Power Cable	50 ft (15 m) Fixed	50 ft (15 m) Detachable	50 ft (15 m) Detachable
Waterlift	117 in (297 cm)	117 in (297 cm)	117 in (297 cm)
Weight			anderska formalist (de service de service de La constitución de service de ser
Net	94 lb (42.64 kg)	100 lb (45.36 kg)	110 lb (49.90 kg)
Shipping	120 lb (54.43 kg)	126 lb (57.15 kg)	180 lb (81 65 kg)
Part Numbers	56265003	56265000	\$6265001

Specifications are subject to change without notice.

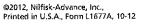




14600 21st Avenue North Plymouth, MN 56447-3408 www.advance-us.com

Phone: 800-850-5559 Fax: 800-989-6566 240 Superior Boulevard
Mississauga, Ontario, Canada L5T 2L2
www.nilfisk-advance.ca
Phone: 905-564-1149 or 800-668-84

Phone: 905-564-1149 or 800-668-8400 Fax: 905-564-1030 or 800-263-5111





Search by keyword, product code...



CALL 1-800-723-4000

View cart (0 items): Sub-total: \$0.00

Binding

Laminating

Shreddina

Cutting

Paper Handling

Service

Customize

Reconditioned Equipment

Home / Laminating / Equipment / Roll Laminators / Desktop / GBC® HeatSeal® Pinnacle 27 EZload® Thermal Roll Laminator, NAP I/II, 27" Max. Width, 6 Min Warm-Up Sign In Product Registration







Share this page



GBC® Pinnacle 27 EZload® Roll Laminator

Watch video



GBC® Pinnacle 27 EZload™ How to Load Video

Watch video



GBC® Pinnacle 27 Roll EZload™ Laminator

Watch video

Related Products

Accessories & Supplies







GBC® Ultima® 35 EZload® Thermal Roll Laminator, 12" Max. Width, 1 Min Warm-Up

GBC® HeatSeal® Pinnacle 27 EZload® Thermal Roll Laminator, NAP I/II, 27" Max. Width, 6 Min Warm-Up

Thermal roll laminator with EZload simplifies film loading and provides quick and easy laminating. Warms up in just 6-9 minutes to laminate items up to 27" wide with NAP I or II film up to 3 mil thick. Built-in horizontal trimmer helps you turn out clean and polished lamination every time and the control panel includes a handy footage counter.

1701720EZ

Call for a quote 1-800-723-4000

Compare (up to 4)

Features

Specifications

Resources

Thermal roll laminator with EZload technology eliminates film loading mistakes

Use with Pinnacle 27 EZload Roll Film up to 3 mil thick

6 to 9 minute warm-up time

Variable speed, laminates up to 12' per minute

27" maximum document width

Additional features include audible alerts, footage counter, temperature readout, auto shutoff and motorized reverse

Limited 1-year warranty

21" x 35.75" x 13.5"

Trade West Equipment Ltd

Bulman R999 Eight Roll Vertical Paper Rack



Eight Roll Vertical Paper Racks. Designed for use wherever larger quantities of paper are required. The R999 holds eight 9" diameter rolls 36" in width and occupies only 25" x 48½" of floor space and stands 47 1/2" high. Mounted on four strong, smoothly rolling casters, the unit can be positioned and locked in place with integral caster wheel locks for safety and stability. Bulman Vertical Racks incorporate an automatic blade locking device for easy roll changing and spring-loaded blades for sure cutting. Welded steel construction and strong functional design assure durable, long wear life. Finished in attractive gray baked powder coat.

Features

Warranty: 1 Year
Weight: 67 pounds
Number of Rolls: 8
Paper Roll Max.: 36"L



Business Solutions

English

G

Home Products & Services Support Sales/Service Locator About News Environment Caree

You are here: Business Solutions Products Office Systems Monochrome MFP bizhub 364e

Monochrome Multifunction Printer/Copiers

Business Solutions

Products

Office Systems

Colour MFP

Monochrome MFP

bizhub 215

bizhub 224e

bizhub 25e

bizhub 284e

bizhub 364e

bizhub 4050

bizhub 454e

bizhub 4750

bizhub 554e

bizhub 654e

bizhub 754e

Printers



bizhub 364e

The bizhub 364e puts you in total control, with a cold as simple to operate as a tablet -- to print and copy a both colour and B&W documents at up to 160 original control the solutions your business depends on. You security options, auto finishing and more -- everythin productivity.

Request a call

Overview

Accessories

Applications

Overview

bizhub 364e

Key Features:

B&W: 36 ppm

Max Paper Capacity: 3,650 sheets
Optional Dual Scanning: 160 opm
Enhanced multi-touch interface

Other Features:

High-speed 36 ppm B&W print/copy output to keep ahead of rising demands

Optional dual scanning at up to 160 opm to capture originals in both colour and B&W

Built-in Emperon print system with PCL6/PS3 emulation, native XPS

Large 9" colour display -- as simple to operate as a familiar tablet

Multi-touch functions: swipe, drag, double-tap, toggle, pinch

Transparent menus, customizable icons, improved soft keyboards

Downloadable apps to make you more productive

Complies with IEEE 2600.1 international security standard

Terms of Use Privacy Policy Sitemap

Global Sit

©2014 Konica Minolta Business Solutions (Canada) Ltd.



bizhub C364e

Ideal for growing businesses, the bizhub C364e is a powerful, affordable colour MFP with superior Simitri HD image quality and fast 36 ppm print/copy output. Optional dual scanning at up to 160 opm brings information into your workflow faster - and enhanced touchscreen simplicity never slows you down.

		ie w

System memory 2,048 MB System hard disk 250 GB Interface 10BASE-T/100BASE-TX/1000BASE-T Ethernet USB 2.0. Network protocols TCP/IP (IPv4/IPv6), SMB, LPD, IPP, SNMP, HTTP, HTTPS Frame types Ethernet 802 2, Ethernet 802 3, Ethernet II, Ethernet SNAP Dual scan document Up to 100 originals / 5.5" x 8.5" to 11" x 17" / 35-163 gsm feeder (optional) Reversing automatic document feeder or dual scan document feeder available Printable paper size Scanning/Copying: up to 11" x 17" Printing: up to 11" x 17" full bleed on 12" x 18" paper Custom paper sizes Banner paper 11.75" x 47.25" max

Printable paper weight 52-300 asm Paper input capacity Standard: 1,150 sheets / Max.: 3,650 sheets Tray 1 500 sheets / 5.5" x 8.5" to 11" x 17" / 52-256 asm. Tray 2 500 sheets / 5.5" x 8.5" to 12" x 18" / 52-256 gsm Tray 3 (optional) 500 sheets / 5 5" x 8 5" to 11" x 17" / 52-256 gsm 2 x 500 sheets / 5 5" x 8 5" to 8 5" x 11" / 52-256 gsm Tray 4 (optional) Large capacity tray 2,500 sheets / 8 5" x 11" / 52-256 gsm PC-410 (optional) Manual bypass

150 sheets / 4" x 6" to 12" x 18" / custom paper sizes / 50-300 gsm Automatic duplexing 5 5" x 8 5" to 12" x 18" / 52-256 gsm Finishing modes Offset, group, sort, punch, half-fold, tri-fold, booklet Output capacity Max. with finisher: 3,300 sheets Max. without finisher: 250 sheets Stapling (optional) Max.: 50 sheets or 48 sheets + 1 cover sheet (up to 209 gsm)

Stapling output Max : 1 000 sheets capacity Tri-fold Up to 3 sheets Tri-fold capacity Max.: 30 sheets (tray) Booklet Max.: 20 sheets or 19 sheets + 1 cover sheet (up to 209 gsm) Max.: 100 sheets (tray) Booklet output capacity

Copy/print volume Max.: 125,000 pages/month¹ Toner lifetime Black: 27,000 pages / CMY: 25,000 pages Imaging unit lifetime Black: 120,000 pages / 590,000 pages (Drum / Developer) CMY: 90,000 pages

120 V / 50/60 Hz, less than 1 5 kW (system) Power consumption System dimensions 24 2" x 27" x 31" (W x D x H) System weight Approx 185 18 lb

Copier Specifications

Copying process Electrostatic laser copy, tandem, indirect Toner system Simitri " HD Polymerized Toner Print speed (8.5" x 11") B&W / Colour: up to 36 ppm (Portrait) Print speed (11" x 17") B&W / Colour: up to 18 ppm (Portrait) Autoduplex speed B&W / Colour: up to 36 ppm (Portrait) (8.5" x 11") 1st copy out time B&W: 5 3 sec / Colour: 6 9 sec

Warm-up time Approx 20 sec Copy resolution 600 x 600 doi Gradations 256 gradations Multi-copy 1-9,999 Original format Up to 11" x 17" Magnification 25-400% in 0.1% steps, auto zooming

> Electronic sorting, multi-job, adjustments (contrast, sharpness, image density), proof copy, interrupt mode, colour mode, separate scan sort/group, combination, original selection, ID card copy, 2-in-1, 4-in-1

Printer Specifications

Copy functions

Print resolution 1800 x 600 dpi, 1200 x 1200 dpi PDI PCL 6 (XL 3 0), PCL 5c, PostScript 3 (ver 3016), XPS Operating systems Windows (x32/x64) XP / Vista / 7 / 8 Windows Server (x32/x64) 2003 / 2008 / 2008 R23 / 20123 Macintosh OS X 10 2 8 or later UNIX / Linux / Citrix Printer fonts 80 PCL Latin, 137 PostScript 3 Print functions Direct Print of PCL, PS, TIFF, XPS, PDF, encrypted PDF files and DOXML (DOCX, XLSX, PPTX), mixmedia and mixplex, "Easy Set" job programming, overlay, watermark, copy protection, carbon copy print

Printer Specifications (optional)

Print controller Embedded Fiery IC-414 Memory / HDD 2 GB / 160 GB PDL PostScript 3/ver 3019 PCL 6/5c

Operating systems Windows (x32/x64) XP / Vista / 7 / 8

Windows Server (x32/x64) 2003 / 2008 / 2008 R23 / 20123 Macintosh OS X 10 2 8 or later

Scanner Specifications

Scan speed B&W / Colour: up to 160 cpm with optional DF-701 Scan resolution Max .: 600 x 600 dpi Scan modes Scan-to-Email, Scan-to-SMB, Scan-to-FTP, Scan-to-Box, Scan-to-USB, Scan-to-WebDAV, Scan-to-DPWS, Network TWAIN scan

JPEG, TIFF, PDF, PDF/A 1a and 1b (optional), compact PDF, encrypted File formats PDF and searchable PDF (optional), XPS, compact XPS, PPTX and searchable PPTX (optional), searchable DOCX/XLSX (optional)

Annotation (text/time/date) for PDF, up to 400 job programs,

Scan destinations 2,100 (shared with fax), LDAP support Scan functions

realtime scan preview

Fax Specifications

Fax Super G3 (optional) Transmission Analog, i-Fax, Colour i-Fax, IP-fax Resolution Max .: 600 x 600 dpi (ultra-fine) Compression MH, MR, MMR, JBIG Modem Up to 33 6 Kbps Destinations 2,100 (single + group)

Functions Polling, time shift, PC-fax, receipt to confidential box, receipt to email/FTP/SMB, up to 400 job programs

User Box Specifications

Storable documents

Type of user boxes

User box functionality

Max.: 3,000 documents or 10,000 pages

Personal (with password or authentication)

Group (with authentication Type of system boxes

Secure Print, Encrypted PDF, Fax receipt, Fax polling, Annotation Reprint, combination, download, sending (email/FTP/SMB and fax),

copy box to box





Front Runner Floor Machines

13", 17" & 20" floor machines



General Overview

- Powder coated epoxy paint helps eliminate scratching and corrosion
- Large 4.5" non-marking transport wheels
- All 17" and 20" floor machines come standard with 1.5 hp, triple planetary gears
- 20" machines are available in dual speed
- 13" ¾ hp machines are available for "tight" cleaning situations
- All handles are made of tubular coated steel to resist rust and corrosion
- All machines are equipped with a 50' 14-3 wire heavy duty water resistant power cord

Productivity

- Many types of brushes, pads and scrubbing heads are available to use on the Front Runner Floor Machines
- Heavy duty capacitor start provides the needed power even in the toughest cleaning situations
- Available in three sizes to meet all your cleaning needs
- Whether its carpets, wood floors, concrete or stone, the Front Runner series machine will help get the job done

Ease of Use

- Infinitely adjustable handle from operator position
- Quick release cord latch
- Large non-marking 4.5" rear wheels for easy transport
- Simple safety release power switch
- Pad holder with center cup keeps pad evenly mounted

Key Features

- Infinitely adjustable ergonomic handle
- Heavy duty frame construction
- Multiple sizes and speeds to fit all cleaning applications
- Heavy duty planetary gears for smooth operation
- Built to operate in commercial and industrial applications
- 17" and 20" machines come with pad driver at no additional cost, 13" does not come with the pad driver

Safety

- Heavy duty 14-3 jacketed power cable designed for long wear
- Hospital grade plugs that meet all health care compliance regulations
- Safety interlock switches prevents accidental machine operation
- Heavy duty non-conductive strain relief protects operator and power cable
- Wrap-around bumper protects all environmental surroundings
- Carbon brush indicator light on two speed machines
- Power indicator light lets the operator know when the machine has power
- All operator control handles are non-conductive to protect the operator

Markets

- Hospitality
- Institutional
- Industrial
- Health Care

Accessories/Options

- Multiple brush grits to meet all cleaning needs
- Pad drivers
- Solution tanks

Specifications				
Model Number	M13075-00	FR17115	FR20115-2S	FR20115
Model Numb240V	N/A	FR17220	FR20220-2S	FR20220
Brush Diameter	13" (43 cm)	17"/43 cm	20"/51 cm	20"/51 cm
Horsepower	3/4 hp	1-1/2 hp	1-1/2 hp	1-1/2 hp
Brush Speed	175 rpm	175 rpm	160-330 rpm	175 rpm
Cable Length	50' (15 m)	50'/15 m	50'/15 m	50'/15 m
Cable Size	14-3	14-3	14-3	14-3
Wheels	3-1/2"/9 cm	4-1/2"/11 cm	4-1/2"/11 cm	4-1/2"/11 cm
Weight (with brush):	60 lbs (27 kg)	100 lbs/45 kg	103 lbs/47 kg	103 lbs/47 kg

pecifications subject to change without notice

Minuteman International Inc 14N845 U.S. Route 20 Pingree Crove, IL 60140 Phone: (847) 264-5400 Fax: (847) 683-5207

Minuteman is a full line manufacturer of maintenance products including critical filter vacuums, industrial and commercial vacuums, sweepers, scrubbers, floor and carpet machines, PowerBoss® sweepers and scrubbers, and Parker® Litter Vacs for industrial, commercial, and institutional facilities.

Come Visit our Website at www.minutemanintl.com



20 cu. ft. Upright Freezer with Temperature Alarm

20 cu. ft. Upright Freezer with Temperature Alarm

Put a spotlight on your frozen favorites inside this 20 cu. ft. upright freezer with LED interior lighting. Activating Fast Freeze quickly drops the temperature to help lock in freshness and flavor, and the temperature alarm will notify you if the freezer gets too warm. The upright freezer prevents frost build-up for a hassle-free defrosting experience, and you can choose the ideal temperature for whatever frozen foods you're storing with electronic temperature controls. Plus, you can be sure there is plenty of ice on hand with the optional icemaker.

Configuration and Overview

- Freezer Type
- Upright
- Energy Star® Qualified
- CEE Tier Rating

Freezer Features

- Door Ajar Alarm
- Fast Freeze Setting
- Power On Indicator Light
- Defrost Drain
- Door Lock
- Defrost Type
- Automatic Defrost
- Temperature Monitor Alarm
- 33 1/4" Wide X 72" High x 27 1/2" Depth
- Power: Electric CSA Rating Household





Beverage Center

DBC434A1BSSDD | 124.00 Beverage cans

Dimensions

Product Width 49.3cm 19.4" Product Depth 63.3cm 24.92" Product Height 84.1cm 33.11"

Weight

Shipping Weight 42kg 92.6lbs

Capacity

By Quantity 4.34 cu. ft. 124.00 Beverage cans

Model Specified:

CSI Section 11400

G-Series Reach-In Freezers/ Self-Contained



Equipped with an easy to use microprocessor control!



Model G22010



Model G12010

One, Two & Three Section Models, 32" Deep



Stainless Steel

Aside from their anodized aluminum side and interior finishes, Traulsen's G-Series "Dealer's Choice" models meet or exceed the standard specifications and performance of most other brands top tier product offerings. Reliable, energy efficient, and durable, with large individual storage capacities, the high quality G-Series line-up includes a wide range of one, two and three section reach-in refrigerator and freezer models, built in our most popular footprints. They are available with either full or half height doors, and the added convenience of a variety of different door hingings to choose from. In addition, each also includes a number of user-friendly features, making them one of the best overall equipment values in Foodservice today, and the right fit for nearly any commercial application.

			/	AVAILA	ABLE MOD	ELS		
Single	e Section	on	Two	Section		Thr	ee Secti	on
Model #	Door	Hinging	Model #	Door	Hinging	Model #	Door	Hinging
G12000	Half	Right	G22000	Half	Left-Right	G31300	Half	Left-Right-Right
G12001	Half	Left	G22001	Half	Right-Left	G31301	Half	Left-Left-Right
G12010	Full	Right	G22002	Half	Right-Right	G31302	Half	Right-Right-Right
G12011	Full	Left	G22003	Half	Left-Left	G31303	Half	Left-Left
			G22010	Full	Left-Right	G31310	Full	Left-Right-Right
			G22011	Full	Right-Left	G31311	Full	Left-Left-Right
			G22012	Full	Right-Right	G31312	Full	Right-Right-Right
			G22013	Full	Left-Left	G31313	Full	Left-Left

Standard Product Features

- High Quality Stainless Steel Exterior Front and Door(s)
- Corrosion Resistant Anodized Aluminum One-Piece Sides
- Durable Anodized Aluminum Interior
- Microprocessor Control With LED Temperature Readout
- · Top-Mounted, Balanced, Self-Contained Refrigeration System
- · Minus 10 Degree F Capable
- Large High Humidity Evaporator Coil Outside The Food Zone
- · Load-Sure Guard Protects Against Improper Loading
- Full or Half Length Stainless Steel Doors With Locks
- Self-Closing Doors With Stay Open Feature At 120 Degrees
- Guaranteed For Life Cam-Lift Hinges
- Guaranteed For Life Horizontal Work Flow Door Handle(s)
- Automatically Activated Incandescent Lights
- · Damage Resistant Stainless Steel Breaker Caps
- Three (3) Adjustable Epoxy Coated Shelves Per Section, Supported On Shelf Pins (installed at the factory)
- Energy Saving Automatic Non-Electric Condensate Evaporator
- Magnetic Snap-In EZ-Clean Door Gaskets
- · Gasket-Protecting Anodized Aluminum Door Liner
- Anti-Condensate Door Perimeter Heaters
- Thermostatic Expansion Valve Metering Device Provides Quick Refrigeration Recovery Times
- Stainless Steel One-Piece Louver Assembly
- 9' Cord & Plug Attached
- Set of Four (4) 6" High Casters With Locks
- · Three Year Parts And Labor Warranty
- Five Year Compressor Warranty

Optional Accessory Kits

- Additional Epoxy Coated Shelves*
- No. 1 Type Tray Slides* To Accommodate either: (1) 18" x 26" or (2) 14" x 18" Sheet Pans, Adjustable To 2" O.C.
- No. 4 Type Tray Slides* To Accommodate (1) 18" x 26" Sheet Pans (equips one full section)
- Universal Type Tray Slides* To Accommodate Either (1) 18" x 26" or (2) 14" x 18" Sheet Pans, or (2) 12" x 20" Steam Table Pans, Adjustable To 4" O.C.
- Plated Shelves* (for use in lieu of standard shelving)
- EZ-Change Interiors (#1, universals, universal heavy duty tray slides and shelves)
- 6" High Adjustable Legs (for use in lieu of standard casters)

*Please refer to spec sheet TR35872 for optional accessory kit details.

All optional accessory kits are shipped separately for later installation by others at the jobsite.



All models are ENERGY STAR® listed. Please refer to www.energystar.gov to view the most up-to-date product listing and performance data.



Approval:



Listed by Underwriters Laboratories Inc., to U.S. and Canadian safety standards and Listed by NSF International.

3-YEAR



Model Specified:

CSI Section 11400

Specifications

Construction, Hardware and Insulation

Cabinet exterior front, louver assembly and doors are constructed of 20 gauge stainless steel. Cabinet sides (including returns), interior and door liners are constructed of anodized aluminum. The exterior cabinet top, back and bottom are constructed of heavy gauge aluminized steel. A set of four (4) 6" high casters are included.

Doors are equipped with a gasket protecting metal door pan, removable plug cylinder locks and guaranteed for life cam-lift, gravity action, self-closing metal, glide hinges with stay open feature at 120 degrees. Hinges include a concealed switch to automatically activate the interior incandescent lighting. Guaranteed for life, work flow door handles are mounted horizontally over recess in door which limits protrusion from door face into aisleways.

Gasket profile and Santoprene® material simplify cleaning and increase overall gasket life. Anti condensate heaters are located behind each door opening.

Both the cabinet and door(s) are insulated with an average of 2" thick high density, non-CFC, foamed in place polyurethane.

DIMENSIONAL DATA	1-Section Models	2-Section Models	3-Section Models
Net capacity cu. ft.	24.2 (686 cu l)	46.0 (1303 cu l)	69.1 (1958 cu l)
Length - overall in.	29% (75.9 cm)	52½ (132.4 cm)	76% (193.8 cm)
Depth - overall in.	35 (88.8 cm)	35 (88.8 cm)	35 (88.8 cm)
Depth - over body in.	32 (81.3 cm)	32 (81.3 cm)	32 (81.3 cm)
Depth - door open 90° in.	57% (146.3 cm)	57% (146.3 cm)	57% (146.3 cm)
Clear door width in.	21½ (53.6 cm)	21½ (53.6 cm)	21½ (53.6 cm)
Clear half-door height in.	27½ (69.9 cm)	27½ (69.9 cm)	27½ (69.9 cm)
Clear full-door height in.	57% (146.3 cm)	57% (146.3 cm)	575% (146.3 cm)
Height-overall on 6" casters ³	83¼ (211.5 cm)	83¼ (211.5 cm)	83¼ (211.5 cm)
No. Standard Shelves	3	6	9
Shelf area sq. ft.1	18.8 (1.75 sq m)	34.6 (3.21 sq m)	51.9 (4.82 sq m)
ELECTRICAL DATA			,
Voltage	115/60/1	115/60/1	208-230/115/60/1
Feed wires with Ground	3	3	4
Full load amperes	9.5	11.2	11.0
REFRIGERATION DATA	8 7 8 7		
Refrigerant	R-404A	R-404A	R-404A
BTU/HR H.P. ²	1930 (½ HP)	2970 (¾ HP)	4710 (1 HP)
SHIPPING DATA			
ength - crated in.	35 (89 cm)	63 (160 cm)	91 (231 cm)
Depth - crated in.	43 (109 cm)		43 (109 cm)
leight - crated in.	83½ (212 cm)		83½ (212 cm)
olume - crated cu. ft.	71 (2011 cu l)		189 (5354 cu l)
let Wt. lbs.	320 (145 kg)		690 (313 kg)
Gross Wt. Ibs.	410 (186 kg)	The state of the s	870 (395 kg)
		The state of the s	7

NOTES

NOTE: Figures in parentheses reflect metric equivalents

- Figure shown reflects the area of standard shelf compliment plus the additional storage area available on the cabinet bottom.
- Based on a 90 degree F ambient and -10 degree F evaporator. For remote data please refer to spec sheet TR35837. 12" Top clearance preferred for optimum performance and service access



1 and 2 Section Models equipped with one NEMA 5-15P Plug



3-Section Models equipped with one NEMA L14-20P Plug

NOTE: When ordering please specify: Voltage, Hinging, Door Size, Options and any additional warranties.

Continued product development may necessitate specification changes without notice. Part No. TR35788 (revised 7/13)

Refrigeration System

A top mounted, self-contained, balanced refrigeration system using R-404A refrigerant is conveniently located behind the one piece louver assembly. It features an easy to clean front facing condenser, thermostatic expansion valve, air-cooled, hermetic compressor, large, high humidity evaporator coil located outside the food zone and a top mounted non-electric condensate evaporator. A 9' cord and plug is provided. Standard operating temperature is 0 to -5°F (all models are -10 degree F capable in up to 90 degree ambient.

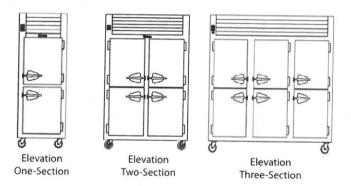
Controller

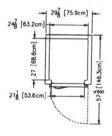
The easy to use water resistant microprocessor control system is supplied standard. It includes a 3-Digit LED Display, and a Fahrenheit or Celsius Temperature Scale Display Capability.

Interior

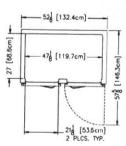
Standard interior arrangements include three (3) epoxy coated wire shelves per section, mounted on shelf pins, installed at the factory. Shelves are full-width, and do not have any large gaps between them requiring the use of "bridge" or "junior shelves." Recommended load limit per shelf should not exceed 225 lbs.

Both a three year parts and labor warranty and a five year compressor warranty (selfcontained models only) are provided standard.

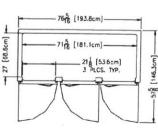




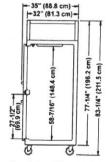




Plan - Two-Section



Plan - Three-Section



Section - All Models



FRIGIDAIRE FEF3048LS ELECTRIC RANGE



Electrical Specifications: 240V / 208V 60Hz

Exterior Dimensions:

Height: 47 – 3/4" Width: 29 - 7/8" Depth: 25 – 3/4"